


WA500-8 Stone Handler

WHEEL LOADER



ENGINE POWER 266 kW / 357 HP @ 1.900 rpm

OPERATING WEIGHT 38.145 kg

PAYLOAD max. 26 ton

Stone Handler

Stone Handler

For efficient operations, stone handling requires robust machinery. Komatsu wheel loaders are well-known for their exceptionally strong design, and their long service life even when working under the toughest conditions. The Komatsu WA500-8 in its stone handling specification perfectly adapts to the special requirements of this application. The combination of the modified base machine with a wedge type quick coupler and a specially designed stone fork ensures optimum kinematics for daily work. Special buckets are available on request, and hydraulic modifications to the base machine allow higher loads. In addition, reinforced axles, an axle oil cooling system and additional counterweights provide a package that meets the application requirements. To learn more about the Komatsu WA500-8 wheel loader, its operator comfort and maintenance advantages please see the sales brochure or contact your local Komatsu Distributor.



- · Stone forks
- · Wedge type quick coupler

• 21 or 26 ton version

Stone handling equipment

- · Electro-hydraulic lock for quick coupler (no 3rd circuit required)
- · Electronically controlled load stabilizer (ECSS II) (21 ton version only)



Heavy counterweight (4.975 kg)



Reinforced axles and reinforced front frame

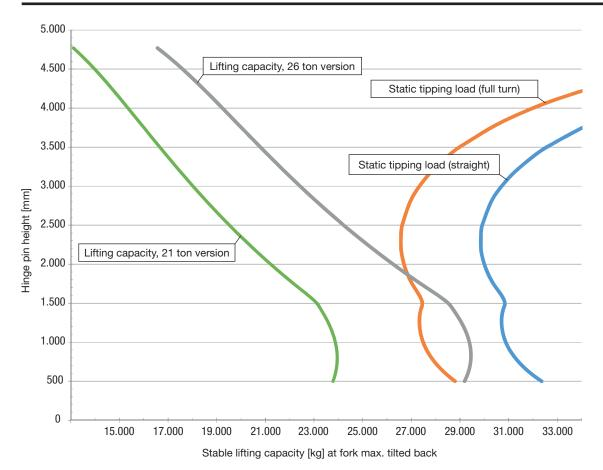


Reinforced center hinge pin, larger steering cylinders and adjusted hydraulic system



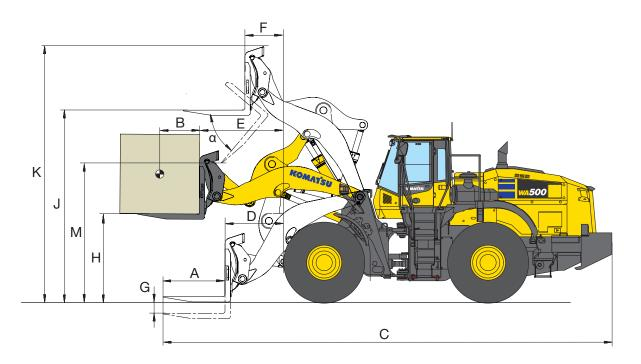
Axle oil cooling system

LIFTING CAPACITY & TIPPING LOADS



MEASUREMENTS AND WORKING SPECIFICATIONS

	Sales code wedge type quick coupler		Q211
	Sales code stone fork		Q901
	Weight stone fork	kg	2.100
	Weight of quick coupler	kg	750
Α	Tine length	mm	1.400
В	Load center	mm	900
С	Overall length	mm	10.300
D	Reach with fork at ground level	mm	1.300
Е	Reach with boom horizontal and fork leveled	mm	1.900
F	Reach with fork at maximum height	mm	855
G	Ground to top of tine at minimum height & fork leveled	mm	225
Н	Ground to top of tine with arms horizontal and fork level	mm	2.005
J	Ground to top of tine at maximum height and fork level	mm	4.365
K	Overall height of fork at full lift (top of carriage to ground)	mm	5.805
М	Clearance at full lift and maximum dump	mm	3.130
α	Maximum discharge angle at max. height	0	50
	Turning radius at corner of tyres 40°	mm	6.270
	Operating weight	kg	38.145
	Static tipping load, straight (fork leveled)	kg	23.320
	Static tipping load, 40° articulated (fork leveled)	kg	20.875
	Max. payload as per EN 474-3, 60%	kg	12.525
	Max. payload as per EN 474-3, 80%	kg	16.700



Performance data refer to WA500-8 stone handler specification including wedge type quick coupler as well as stone fork and show the machine characteristics under aspects of balance and lift capacity only. Figures should not be used to define the maximum load capacity of the machine. Jobsite conditions and stone block dimensions vary which affects payload limitations.